



PRODUCT CATALOGUE

w w w . w a t e r p l a y . c o m connecting the world through play.





connecting the world through play.

The joy of play brings people and neighbourhoods together and makes the planet more livable and socially just. Be a part of the movement toward a healthier, happier, global community by unleashing the exhilarating potential of aquatic play for developing minds, thrill seekers, budding explorers and the young at heart.





CONTENTS

inspiration

- 4 experience the difference
- 7 where we play
- 8 design philosophy
- designing play
- 14 colour options

discovery play

- 84 waterways
- 86 discovery stream

creative collections

- 20 classic kaleidoscope
- 24 urban revolutions
- 30 urban jamsessions
- 34 themed nature
- 42 themed nautical
- 52 ehring shoreline
- ehring grasslands
- 62 ehring cirque

play structures

- 88 activity towers
- 92 signature designs

gatherings collection

100 tables, benches & stools

water management

104 water management solutions

creative solutions

- 66 play pals
- 70 stones & play clusters™
- 72 ground sprays
- 80 luminaries & glow effects

product information

- 112 technologies & materials
- 114 product index

EXPERIENCE THE DIFFERENCE

Your project deserves the best. With over 30 years of experience, Waterplay has helped shape thousands of aquatic play spaces around the world. Our design theory is strict, our quality is unmatched and our products create treasured play spaces that stand the test of time.

SUPERIOR QUALITY

Waterplay strives to deliver the highest standards in the industry through the products that we offer, the people we employ, the in-house procedures we put in place and the partners and suppliers we work with.

EXPERT TEAMS

Our Waterplayers will guide you through the design process and beyond. Our team of experts is comprised of research and design specialists, engineers, in-house manufacturing and logistics, sales and marketing support, on-site service and training, as well as project support specialists.

OUR CARE VALUES

A belief that every task we undertake deserves the utmost Commitment, is approached with the Attitude that anything is possible, is fueled by teamwork based on mutual Respect and promotes an environment of Equality and collaboration.

ACCOUNTABILITY

As a community-minded company, we know safety is paramount when it comes to the people we love. At Waterplay, we value the confidence you place in us and stand behind all of our products, from concept to completion and beyond.

We call this #theWaterplayDifference





WHERE WE PLAY

AQUATIC SOLUTIONS FOR ANY LOCATION:

MUNICIPALITIES

PARKS

URBAN AREAS

community pools

wading pools

PUBLIC SPACES



water parks

HOLIDAY PARKS

AQUATIC FACILITIES

housing developments

HOTELS & RESORTS

entertainment centres
SHOPPING CENTRES

PROVEN DESIGN PHILOSOPHY

Celebrated play spaces have something in common: exceptional products. From their unique functions, materials and technologies to the social experiences they nurture, Waterplay's products bring leading design philosophies to your project.

EXPERIENCE

The true value of play comes from the experiences we have. When play is fun, fresh and exciting for a child, learning flows naturally. Waterplay products focus on collaboration, physical movement, scientific inquiry, make believe and challenging play, supporting the unique development stages of every waterplayer.

SUSTAINABILITY

Our non-toxic materials and coatings ensure safety for waterplayers and the environment. We are committed to designing products with low flow rates and optimized water use through activation, sequencing and water management best practices.

INCLUSION

Our products are designed for maximum participation. Using universal design principles, ADA and ASTM safety standards, our products create rewarding play experiences for all ages and abilities.











PLAY SHOULD BE FREE...

Developing minds and bodies need freedom to test their abilities. Based on the philosophies of unstructured, free play we recommend creating spaces that aren't limited by age or physical ability, but instead thoughtfully created to allow waterplayers to choose their own adventures and distinguish their own boundaries.

Waterplay's three action zones were defined to inspire, embolden and energize waterplayers around the world through environments that foster specific styles of play.

ADVENTURE

ZONE

BIG SPLASHES AND NON-STOP ACTIVITY! THE ADVENTURE ZONE IS FULL OF ENERGY AND EXCITEMENT!

Big water effects and continuous action energize the senses and creates excitement Fast pace encourages quickthinking and promotes physical movement

Centrally placed and ready for action

EXPLORATION

ZONE

SPRAY, DUMP, SPLASH, TEAM UP AND TAKE ON CHALLENGES -THIS UNIVERSAL SPACE INVITES COLLECTIVE FUN!

Play elements and water effects that spark inquiry and encourage physical movement Multiple opportunities for collaboration and interactive play

Provides a stepping stone between the discovery and adventure areas for a seamless play experience

DISCOVERY

ZONE

A SPACE FOR THOUGHTFUL AND CONTEMPLATIVE PLAY THAT MOVES AT A MINDFUL PACE.

Gentle water effects for reduced stimulation

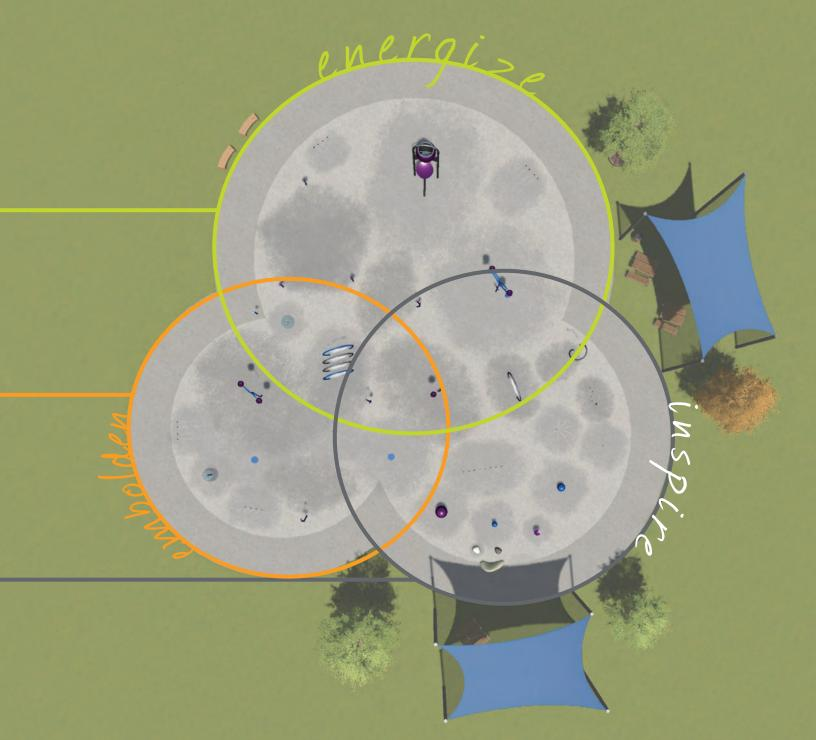
Cognitive play opportunities facilitate deep learning and flexible thinking for individual and group play

Situated along the outside perimeter and away from the adventure zone for a relaxed play experience

DESIGNING

PLAY


FOR OPPORTUNITIES & POSSIBILITIES



DESIGNING POTENTIAL

Design for the future with a sleek, flush-to-grade anchoring system.

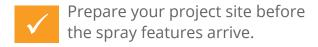
Don't limit the possibilities of your next aquatic play project. Phase your installation, switch out spray features or plan for future expansions with **playPHASE™**, a flush-to-grade anchoring system exclusive to Waterplay® Solutions.



Waterplay's universal playPHASE™ base is compatible with geyser sprays (low, medium and high), a winter cap and freestanding play features.

PLAYPHASE" CAP





- Compatible with any Waterplay aquatic feature.
- Flush-to-grade design safely conceals hardware.
- playPHASE™ geysers works with low, medium and high flow rates.
- Sleek and seamless for a flawless play space.

Do you have playPHASE™ bases already installed? Contact our sales team for an evaluation and recommendation for your next Waterplay feature!



- No toe guards or dome covers required.
- Simplified installation for a perfect concrete pour every time.

Find flexibility with playPHASE™

The playPHASE™ Geyser spray adds playful water action to any space while providing the opportunity to change your space throughout its life cycle.

PLAYPHASE™ GEYSERS





Stories come to life through colour. Deep blues and gentle greens, sharp reds and muted creams, each of these colours can align with your surrounding landscape, facility, adventure or moment in history to help narrate your space design.

Choose from a variety of brilliant Waterplay colour options unique to your project, or choose from one of our carefully crafted pre-set collections.

WATERPLAY'S STANDARD COLOUR PALETTE

Designed to withstand the elements, our super durable, lead-free powder coating is built to withstand extreme climate temperatures, moisture and UV exposure.



COLOUR INSPIRATION

Pairing colours can be tricky and choosing combinations that work together effectively is key to the success of your design. By selecting one of Waterplay's harmonized colour collections, you can comfortably reinforce a unified, themed appearance to ensure that your next aquatic play project hits the mark.



AQUALUME™

Make a statement in your next design with Waterplay's AquaLume™, an impact resistant and durable polymer that allows the sunlight to pass through for a truly stunning play experience.



LIGHT BLUE

DUMPING BUCKETS



GRAPHIC OPTION SNEAK PEEK

Waterplay has numerous graphic collection options available. Contact our sales team for more details.

MISTY TWISTY

Create a beach oasis with the Surf **Spray** graphic collection.









GREEN





BLUE

SWIMMING FISH









MAGNIF-EYE

The **High Seas** graphics are full of adventure and discovery!

COMPASS

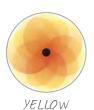
JOLLY ROGER

SHIP'S WHEEL

BLUE FISH

LILY PAD & SOUND SPRAY

Kaleidoscope graphics ignite childlike wonder in us all.











TURQUOISE

FERN

GREY



FREESTANDING AQUATIC PLAY

Waterplay's freestanding aquatic play collections are comprised of aquatic features designed to adapt to any environment. Transform your space into a circus, a jungle, a seaside adventure or simply complement the surrounding environment.



COLLECTIONS classic collection

CREATIVE | KALEIDOSCOPE









A child's imagination is full of bright colours and fun shapes. The Kaleidoscope Collection takes waterplayers on an action-packed, playful adventure through a real life wonderland of discovery.



CREATIVE

KALEIDOSCOPE classic collection

COLOUR THEME:

Visit www.waterplay.com for detailed product information.












POWER

PUSH

POST



soakers & sprays







C R E A T I V E COLLECTIONS

REVOLUTIONS

urban collection



The Revolutions Collection was designed on an axis. Featuring smooth lines, 360° revolutions, spirals and spheres, this stunning group of products and colours unites play with a contemporary design aesthetic.









CREATIVE

REVOLUTIONS urban collection



Visit www.waterplay.com for detailed product information.



small splashes



soakers & sprays










REVOLUTIONS

Bold and vibrant, or subtle and soothing, the Revolutions Collection builds a playful momentum in any community space.













CREATIVE JAMSESSIONS COLLECTIONS urban collection





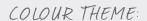


Everyone's a musician with the JamSessions Collection. Dance under the spilling bells, plug the nozzles of the Sound Sprays, or dance on the keys of the Tappin' Tunes.




C R E A T I V E COLLECTION

JAMSESSIONS urban collection





Visit www.waterplay.com for detailed product information.





soakers & sprays



arches



themed activator



small splashes

MISTY TWISTY

CREATIVE NATURE COLLECTIONS themed collection



Embrace the great outdoors with the Nature Collection. Giant raining leaves, trees, flowers, spraying cat tails and wiggly water cannons are designed to peak the imagination of all waterplayers, young and experienced.









CREATIVE COLLECTION

WILDWOOD

nature collection




Visit www.waterplay.com for detailed product information.



flora




flora



RANCH & JUNGLE nature collection



Visit www.waterplay.com for detailed product information.



RANCH







Our Nature Collection is adaptable. Use the Ranch and Jungle themed products to build onto the Wildwood Collection and tell a story that's not only unique, but full of themed fun!


ACCENTS

See pages 36 & 37 for Wildwood Collection.



NATURE

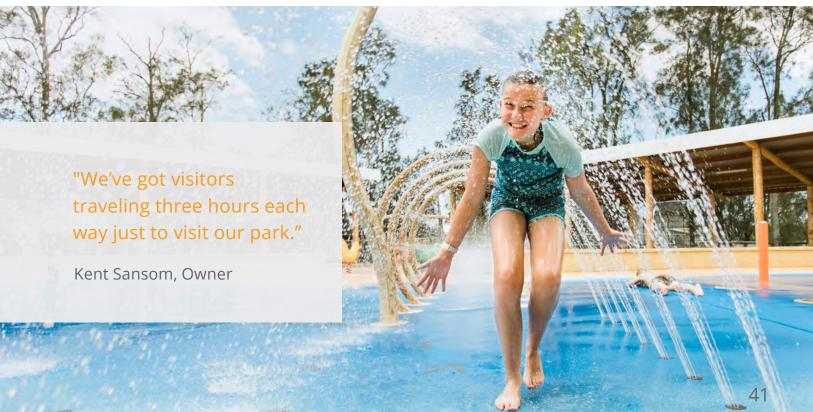
Oakvale Farm & Fauna World put an end to off-season slumps with a water park that keeps visitors cool year round. Highlighting their wildlife theme with the Wildwood Collection, the splash pad comes alive with water cannon koalas, a spiral tunnel coiled like a python and small features that introduce waterplayers to native critters like kangaroos and wombats.











CREATIVE NAUTICAL COLLECTIONS themed collection







Escape to the high seas. The Nautical Collection is sure to unleash adventure and courage in waterplayers of all ages and abilities. Brave the open water on the H.M.S. Waterplay, spray the nearest pirate or make friends with the wiggly Octopus!

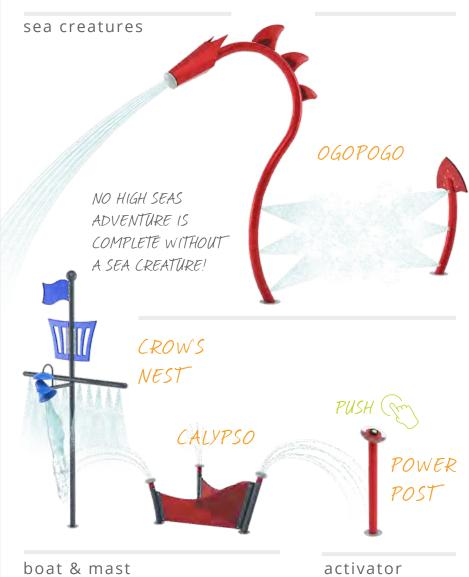


HIGH SEAS nautical collection



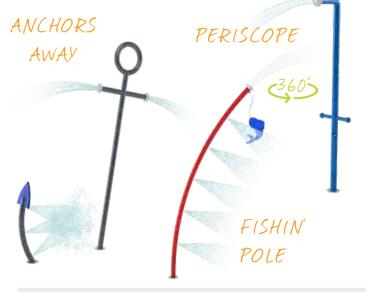
Visit www.waterplay.com for detailed product information.





ACCENTS





anchors & rods



soakers & sprays

NAUTICAL

Inspired by South Africa's subtropical beaches, the **WavePark Gateway Entertainment Centre** takes families on a refreshingly cool adventure. Set sail on a magnificent pirate ship, navigate tidal waves from the Mega Soaker and hang out under the showering palms. The perfect reward after a busy day of shopping.











SURF SPRAY nautical collection



Visit www.waterplay.com for detailed product information.



sprays and cannons





The Surf Spray Collection

perfectly embodies the serenity and playfulness of the beach.
Use these features together with the High Seas Collection to slow down your nautical adventure and create a Zen play space full of surf, sun and fun.

See pages 44 & 45 for High Seas Collection.



CREATIVE COLLECTION

PLAY CLUSTERS™

nautical collection

Voyages Play Clusters™ offer an action-packed play solution with a compact footprint to accommodate any space or budget.



Visit www.waterplay.com for detailed product information.

SET A COURSE FOR ADVENTURE WITH VOYAGES!

Perfect as a stand-alone attraction or part of a larger design, the **Voyages Play Clusters™** bring playful ships and sailing vessels to your next adventure! From the small and compact Skiff to the deluxe Schooner—each cluster offers a unique set of water effects and footprints to complement every space.



CREATIVE

SHORELINE

by **ehring**

Ehring Collections

A product design collaboration with Markus Ehring, world-renowned public space designer, the Ehring Collections by Waterplay are the perfect balance of play value, beauty, form and function.







Designed for exploration, soaring water effects and big splashes, **the Shoreline Collection** guides waterplayers from the grassy meadows into a tidal zone of sneaky sea shells, curious gulls and dancing kites.



SHORELINE by ehring

COLOUR THEME:



ACCENTS

TURN UP THE FUN WITH THE SOAKER'S ADJUSTABLE SPLASH PLATE!

BEACH BALL SOAKER

3605

WHIRLER


activator




Visit www.waterplay.com for detailed product information.


soakers & sprays





soakers & sprays






ground sprays


CREATIVE GRASSLANDS COLLECTIONS by ehring



Tall blades of grass, whimsical wildflowers, smooth stones and friendly creatures—the Grasslands Collection brings the wonder and beauty of nature to the play pad.



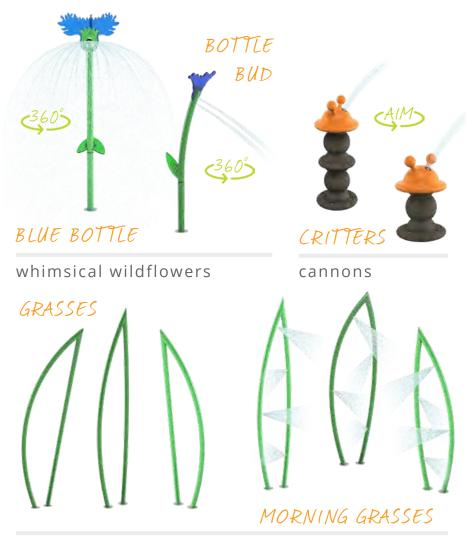
GRASSLANDS by **ehring**



whimsical wildflowers



Visit www.waterplay.com for detailed product information.



friendly shoots of grass



GRASSLANDS

Find your way through giant wild flowers and splashing dew drops at these nature-inspired aquatic play spaces. These modern, eco-friendly designs create an attractive public space where communities can gather, relax and connect through play.





"Thoughtfully selected colour palettes not only influence the beauty of the space but also the way people play and interact."

Markus Ehring
Public space designer, Germany



CREATIVE CIRQUE COLLECTIONS by ehring



The Cirque Collection is designed for collaborative fun. Push, spin, plug and take aim. This troupe of whimsical and looping play features delights waterplayers with a spectacular water show.









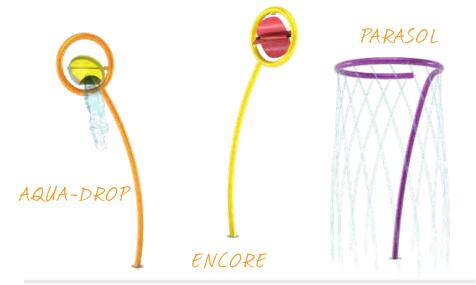
CIRQUE by ehring



Visit www.waterplay.com for detailed product information.



soakers & sprays



soakers & sprays



arches







cannons

small splashes



BIG TOP SOAKER



PRESTO



SPIN THE RINGMASTER TO ACTIVATE SURROUNDING WATER.

RINGMASTER

activators

big splashes

WATCH THE

CREATIVE PLAY PALS SOLUTIONS product collection







Play Pals move through any collection or play space! Whether you want to add more fun to your **JamSessions** design, or build out a **Wildwood** adventure, Play Pals fit seamlessly into any space to help tell your story.








CREATIVE

PLAY PALS product collection

Play Pals are an offering of 'must-have' features that energize waterplayers wherever they go!





Visit www.waterplay.com for detailed product information.

soakers & sprays



small splashes



arches





serene stones

Seashells with a circle of stones create a contemplative tide pool for scientific exploration.

PLAY CLUSTERS™

Encourage specific play styles through clusters of play perfect for any setting.




UNCOVER POCKETS OF PLAY AS THE TIDE FLOWS BETWEEN LAND AND SEA. WHEN WATERS RETREAT, SHALLOW POOLS ARE LEFT BETWEEN THE STONES TO EXPOSE COASTAL MARVELS FOR ALL TO DISCOVER.



CREATIVE SOLUTIONS

GROUND SPRAYS

product collection












CREATIVE SOLUTIONS

GROUND SPRAYS

Ground sprays are an essential part of every design: use them alone or to complete a design with dynamic spray patterns. Keep the magic flowing after dark with Glow Effects and Luminaries!

THEY GO ANYWHERE ...



tunnel







GROUP VOLCANO

. . .


TEAM EFFECT MINI

cause & effect















STOMP, DANCE,

PUDDLES!

An exciting take on the traditional ground spray, Puddles bring the fun of rain puddles to the play pad. Designed with a squishy jump pad, this ground spray encourages waterplayers to stomp, dance or hop to create a splashy water effect.



creative solutions GROUND SPRAYS FREESTANDING AQUATIC PLAY



PUDDLE 2



SPLASH DISCOVER



PUDDLE 1









DOUGHNUT



water fort

STARLET SPRAY



TOWER SPRAY

BUTTERCUP



CHARLOTTE'S WEB


multi-directional



themed customizable WAVE SPLIT SPURT TWIN SPURT STEADY TIDAL WAVE STREAM directional SPONTANEOUS BURSTS OF WATER ... TILTY POP-IT LOW HIGH MEDIUM POP-IT FLOW FLOW FLOW dynamic PLAYphase™ Geysers


LUMINARIES & GLOW EFFECTS


MILLENIA STYLUS PARK CALIFORNIA, USA urban area Extend the hours of usage and create a striking water display that flows from day to night!
Luminaries create a multifunctional space that glimmers between play and visual art.











CREATIVE SOLUTIONS

DISCOVERY PLAY

curiosity collection



The Curiosity Collection is designed to spark exploration, wonderment, intrigue and discovery. Children of all ages can move, touch and manipulate the flow using interactive weirs that will exercise their minds and problem solving skills.





INTRODUCING WATERWAYS

A cascading adventure for inquisitive waterplayers who like to explore the different ways that water moves.

Guide the water into waterfalls and gullies, through spinning weirs and tipping buckets, across sneaky holes and into whirling basins. Waterways offers a new adventure at every turn.

MODULAR DESIGN Build a unique configuration for any space.

EASY INSTALLATION One connection point per feature reduces installation requirements and cost.

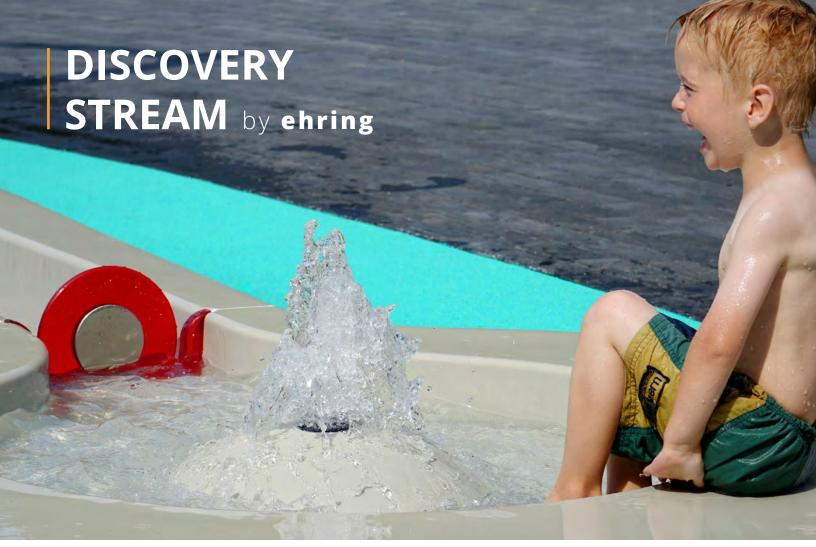






waterfalls








"If you can't go through an obstacle, go around it, Water does."

Margaret Atwood
The Penelopiad


Inspired by nature, designed for fun—the **Discovery Stream** is a modular stream bed packed full of fascinating water weirs that challenge the mind and evoke thoughtful play. Perfect for waterplayers of all ages and abilities.

Weirs are also available as stand-alone features for preexisting water beds.













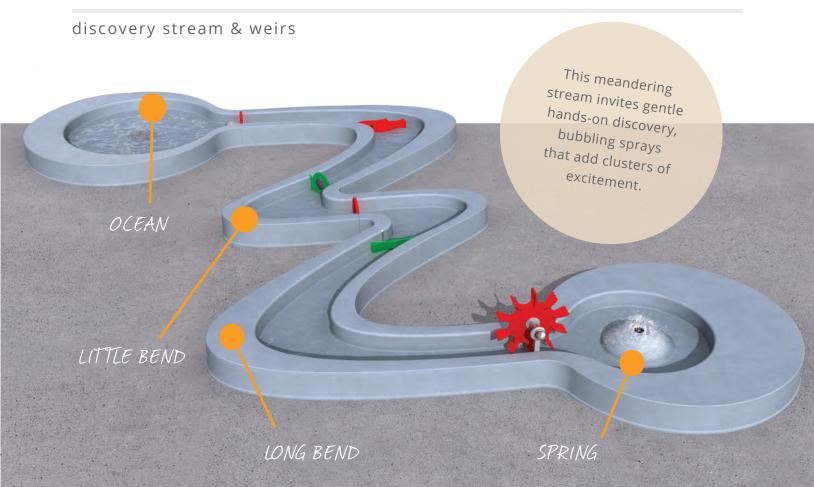
FISH

SEA GRASS

SEA BLOSSOM

STOUT MOUSE

WET WELLY DUCK WHEEL





ACTIVITY TOWERS

Activity Towers are multi-level water play structures that provide captivating visitor experiences for waterplayers of all ages. Perfect for any facility or environment, they adapt to your unique space and can be phased over time for enduring play value.







PLAY STRUCTURES

SIGNATURE DESIGNS



A perfect setting to make new discoveries and engage in immersive play, the Discovery Series Signature Designs fit easily into any project.

- compact footprint
- 2' and 4' (0.6m and 1.2m) deck heights invite fun for all ability levels
- available in all colour and product combinations

DISCOVERY SERIES |
GRASSLANDS COLLECTION

SLIDES 1

WATER FEATURES 6

LENGTH / WIDTH 14'9" x 11'8" (4.6m x 3.6m)

TOTAL HEIGHT 8'10" (2.5m)

ELEVATED AREA 60ft² (5.6m²)

APPLICATION Zero-depth / Pool



Visit www.waterplay.com for detailed product information.

DISCOVERY SERIES 3

KALEIDOSCOPE COLLECTION

SLIDES

1

WATER FEATURES 12

LENGTH / WIDTH 26'10" x 16'8" (8m x 5.1m)

TOTAL HEIGHT 14'6" (4.5m)

ELEVATED AREA

70ft² (6.5m²)

APPLICATION

Zero-depth / Pool





DISCOVERY SERIES 6 CIRQUE COLLECTION

cinqui colliciion

SLIDES 2

WATER FEATURES 10

LENGTH / WIDTH 35'3" x 24'6" (10.8m x 7.5m)

TOTAL HEIGHT 17'3" (5.3m)

ELEVATED AREA 113ft² (10.5m²)

APPLICATION Zero-depth / Pool





PLAY STRUCTURES

SIGNATURE DESIGNS

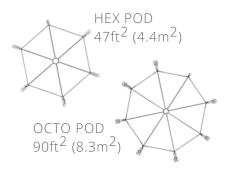
EXPLORATION series

A compact design with an exciting elevation change that takes play to new heights! The Exploration Series Signature Designs feature low, moderate and high action play elements to fulfil the needs of every waterplayer.

- compact, two level footprint
- 2' and 4' (0.6m and 1.2m) deck heights invite fun for all ability levels
- available in all colour and product combinations

Visit www.waterplay.com for detailed product information

SPACIOUS DECKS





EXPLORATION SERIES 3

CIRQUE COLLECTION

SLIDES 2
WATER FEATURES 15

LENGTH / WIDTH	32'7" x 16'9" (10m x 5.2m)
TOTAL HEIGHT	14'6" (4.5m)
ELEVATED AREA	120ft ² (11.1m ²)
APPLICATION	Zero-depth / Pool





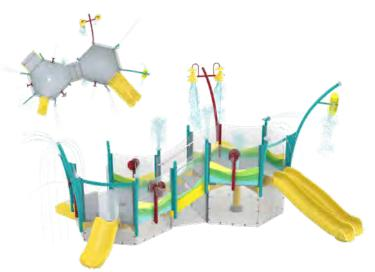
EXPLORATION SERIES 2

KALEIDOSCOPE COLLECTION

SLIDES 2

WATER FEATURES 14

LENGTH / WIDTH	27'8" x 21'8" (8.5m x 6.7m)
TOTAL HEIGHT	13'2" (4m)
ELEVATED AREA	120ft ² (11.1m ²)
APPLICATION	Zero-depth / Pool





EXPLORATION SERIES 5

SURF SPRAY COLLECTION

SLIDES	2
--------	---

WATER FEATURES 17

LENGTH / WIDTH	35'4" x 23'11" (10.8m x 7m)
TOTAL HEIGHT	17'3" (5.3m)
ELEVATED AREA	163ft ² (15.1m ²)
APPLICATION	Zero-depth / Pool

PLAY STRUCTURES

SIGNATURE DESIGNS

ADVENTURE series

An unforgettable adventure! Wow guests with an engaging play experience that is sure to become the epicentre of any space.

- exciting footprint featuring multiple elevation changes
- towering features and deck heights create excitement and encourage waterplayers to push their abilities
- Available in all colour and product combinations

Visit www.waterplay.com for detailed product information.



ADVENTURE SERIES TORTUGA HIGH SEAS COLLECTION

SLIDES 3
WATER FEATURES 44

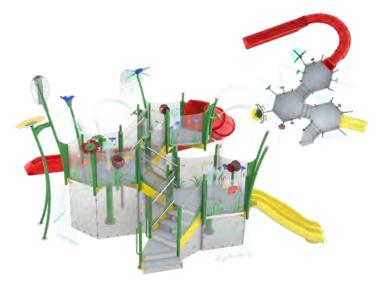
LENGTH / WIDTH	74'7" x 50'10" (22.8m x 15.3m)
TOTAL HEIGHT	19'3" (5.9m)
ELEVATED AREA	323ft ² (30m ²)
APPLICATION	Zero-depth / Pool

ADVENTURE SERIES 5

SHOWN IN THE SHORELINE COLLECTION

SLIDES 5
WATER FEATURES 4

LENGTH / WIDTH	67'7" x 65' (20.6m x 19.8m)
TOTAL HEIGHT	18'6" (5.7m)
ELEVATED AREA	379ft ² (35.2m ²)
APPLICATION	Zero-depth / Pool



ADVENTURE SERIES 3

GRASSLANDS COLLECTION

SLIDES

WATER FEATURES 17

LENGTH / WIDTH

44'9" x 36'2" (13.7m x 11m)

TOTAL HEIGHT

16'6" (5.1m)


2

ELEVATED AREA

120ft² (17.6m²)


APPLICATION

Zero-depth / Pool





ACTIVITY TOWERS



"OUR GUESTS LOVE THE NEW FEATURES AND WE ARE EXCITED TO HAVE **UPDATED OUR POOL** WITH SUCH A FUN, CREATIVE STRUCTURE"

LAURI DANNEMILLER
Executive Director for Apex Parks & Recreation District | USA





A stunning facility renovation—the **Apex Recreation Center** in Arvada, Colorado transformed its outdated leisure pool into a multi-level Activity Tower attraction. A **Grasslands** design narrated by lively wildflowers, splashing insects and Tower Soaker re-invigorates the play experience for all ages and energy levels.







GATHERINGS PLAY, SIT, EXPLORE

Perfect your aquatic play space with simple, inclusive amenities. Waterplay's offering of beautifully designed tables, benches and stools compliment Aquatic Play Collections and complete your design narrative.







CREATIVE SOLUTIONS

GATHERINGS

amenities collection


Floating leaves bring a sense of motion to still spaces, with a table and seating design that's perfect for playing, picnicking and relaxing.



picnic tables



stools and benches



Visit www.waterplay.com for detailed product information.

mix and match





picnic tables



stools and benches



mix and match





WATER MANAGEMENT SOLUTIONS

Water management is about making the water work for the specific needs of your aquatic play design and the surrounding infrastructure.

With options for every project, Waterplay's tools and systems lead the industry in technology and function. Work with Waterplay to find the best solution for your space.

WATER MANAGEMENT

TOOLS & SYSTEMS

CREATE SUSTAINABLE PLAY SPACES

Knowing what happens with the water is a big part of your project. Work with Waterplay to find the best solution for your space.

Visit www.waterplay.com for detailed product information.

TOOLS

ACTIVATORS

Optimize water use and maximize play value through action-reaction play outcomes and sequencing with Waterplay's on demand activators.





*Activator sold seperatly but is required
*Supports up to 40 GPM (151 LPM)
For more information, please refer

The Eco Activator Base

is an all-in-one water management solution for small aquatic spaces, it combines manifold and controller technology in one flush-to-grade solution.

activators



CLASSIC DRAIN

STAINLESS STEEL DRAIN



AVAILABLE COLOURS: STANDARD WATERPLAY COLOURS

drains



CONTROLLER

Waterplay[®] smartACCESS™

Control multiple play spaces from one screen through the intuitive user interface and collect data for analyzing and reporting. Waterplay's smartACCESS connects you to what's happening at your play space anywhere, anytime.

controller

MANIFOLD

Available in 6, 9, 12, 15 and 18 valve configurations to adapt to any project size.





ABOVE GRADE KIOSK

Available in 6, 10, and 18 valve configurations to adapt to any project size.



manifolds

BELOW GRADE VAULT

Available in 6, 10, and 18 valve configurations to adapt to any project size.





kiosks & vaults

* TANKS AVAILABLE UPON REQUEST

SYSTEMS




RECIRCULATION

Waterplay's recirculation system functions as a closed water management unit that continually recycles treated water to and from the play space.

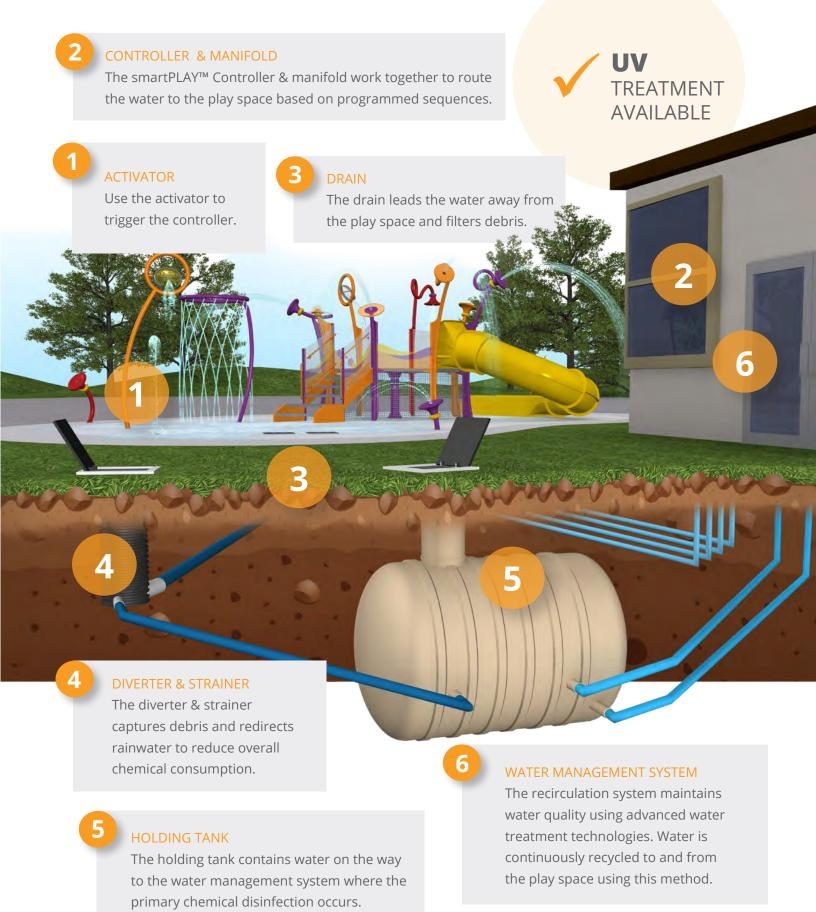






TREATMENT SYSTEM 3 300 GPM / 1136 LPM

water management systems



SYSTEMS



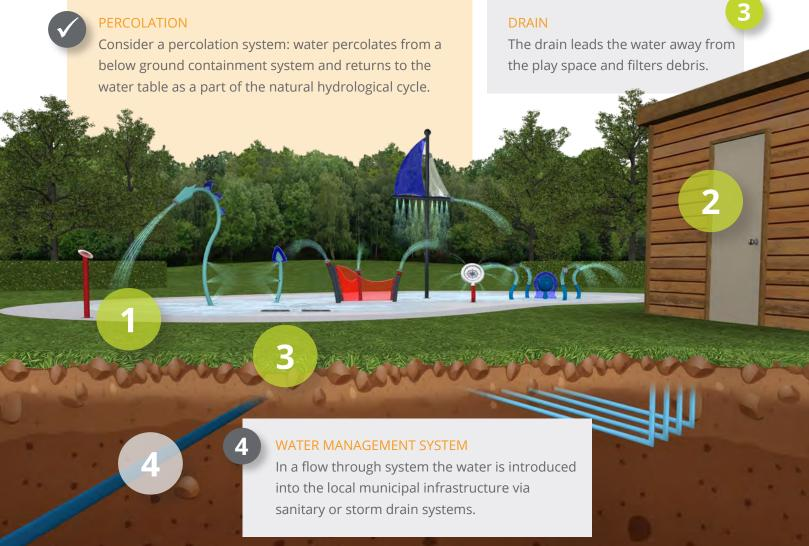
Waterplay's flow through water management system drains into the local sanitary or storm drain system. The water is then handled according to local municipal water management strategies.

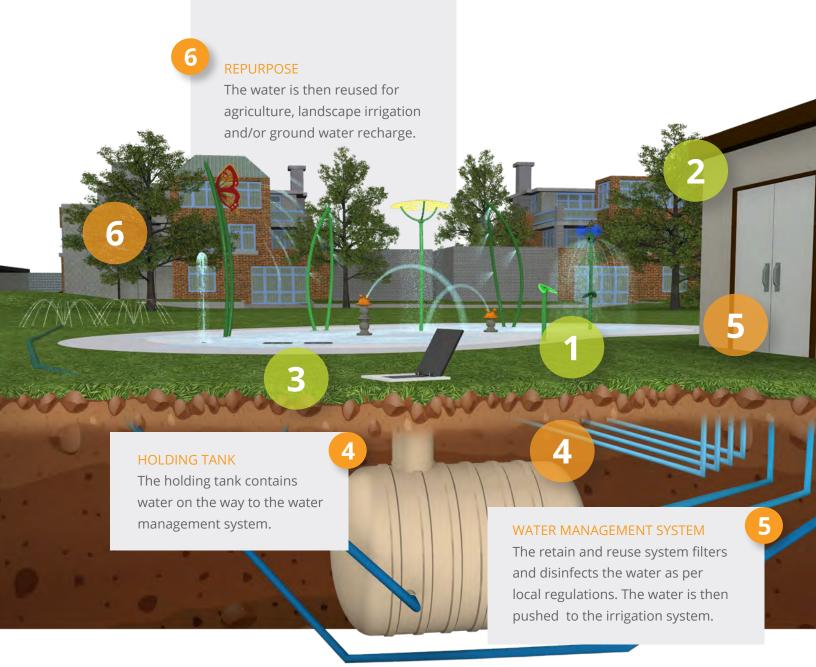
ACTIVATOR

Use the activator to trigger the controller.

CONTROLLER & MANIFOLD

The smartPLAY™ Controller & manifold work together to route the water to the play space based on programmed sequences.







RETAIN & REUSE

Retain & reuse water management systems capture and repurpose water from the play pad for alternative uses in the community.

TECHNOLOGIES & MATERIALS

At Waterplay, we CARE about quality. Our industry-leading materials are carefully selected to ensure safe play experiences that stand the test of time. Our products are made of stainless steel and use some of the most enduring materials in the industry.



playPHASE™

Phase your project, expand your play space and easily retrofit with playPHASE™, a flush-to-grade anchoring system that eliminates the need for toe guards and allows you to start construction early while we finish manufacturing your features.



playCONNECT™

The industry's first modular feature mounting system for activity towers simplifies the installation and reduces the need for cranes. Phase, expand, add, remove or replace features with playCONNECT™ to extend the lifetime of your structure.



ON DEMAND WATER ACTIVATION

Optimize water use and maximize play value with Waterplay's on demand button activators. A perfect solution for reducing water consumption while creating a dynamic play experience. **Push** to start the flow of water.



ACTION ACTIVATORS™

Bring surrounding play features to life by **spinning** the Ringmaster or **twisting** the Whirler. Waterplay's unique Action Activators™ are the perfect blend of play value and water conservation.



360° ROTATIONAL HUB

Easy movement for all ages and abilities, the 360° rotational hub features continuous and smooth movement for maximum play value.



AQUALUME™

Make a statement in your next design with Waterplay's AquaLume™, an impact resistant and durable polymer that blends colour with water and light for a truly stunning play experience.



smartPLAY™ CONTROLLER

The controller tells the water what it should do and when to do it. Waterplay's smartPLAY™ Controller works in conjunction with the manifold and water activator to create the perfect play experience for your project.



smartACCESS™

Waterplay's smartACCESS connects you to what's happening at your play space anywhere, anytime. Manage water for multiple play spaces from one screen through the intuitive user interface and collect data for analyzing and reporting.



SOUND SPRAY TECHNOLOGY

Tune into play with Sound Sprays. Cover the spray nozzle to trigger sounds from the Maestro activator's speaker (required for sound play). Program your feature with selections from our sound library.



CAUSE & EFFECT NOZZLES

Stimulate curiosity and team play in your play space. Interactive ground sprays erupt with a bigger and bigger spray as waterplayers work together to plug and cover the nozzles.

SCHEDULE 10 & 40, 304L STAINLESS STEEL PIPE (316L AVAILABLE) | best performance in all environments

MIG & TIG WELDS | superior weld strength and finish

SUPER DURABLE POWDER COATING | superior chip and fade resistant.

TOUGH FINISHES | defense against extreme climates, temperatures, moisture and UV exposure.

STAINLESS STEEL HARDWARE | durable and resistant

ACETAL NOZZLES | durable material that eliminates corrosion

WARRANTY | industry leading for structural integrity of stainless steel piping and weldments

PRODUCT INDEX

PRODUCT	HEIGHT	FLOW	PAGE
CIRQUE COLLECT	ION		
AQUA-BATIC	122" 3108 mm	6 GPM 23 LPM	64
AQUA-DROP	132" 3353 mm	5 GPM 19 LPM	64
AQUA-KNOT	122" 3108 mm	10 GPM 38 LPM	64
BATON	41" 1041 mm	16 GPM 61 LPM	65
BIG TOP SOAKER	178" 4521 mm	30 GPM 113 LPM	65
BOINGO (WITH GEYSER)	21" 533 mm	6 GPM 23 LPM	64
CANNON	58" 1473 mm	6 GPM 23 LPM	65
CANNONBALL	140" 3564 mm	8 GPM 30 LPM	64
DJEMBE	22" 559 mm	14 GPM 53 LPM	65
ENCORE	132" 3353 mm	2 GPM 8 LPM	64
PARASOL	105" 2667 mm	20 GPM 76 LPM	64
PRESTO	43" 1092 mm	N/A	65
RINGLING	40" 1016 mm	9 GPM 34 LPM	65
RINGMASTER	43" 1092 mm	N/A	65
ROUE-CYR	82" 2083 mm	10 GPM 38 LPM	64
DISCOVERY STREA	AM		
DS-DUCK WHEEL	21" 531mm	N/A	87
DS-LITTLE BEND	9" 229 mm	N/A	87
DS-LONG BEND	9" 229 mm	N/A	87
DS-OCEAN	9" 229 mm	N/A	87
DS-ONE FISH	9" 229 mm	N/A	87

PRODUCT	HEIGHT	FLOW	PAGE
DS-SEA BLOSSOM	9" 229 mm	N/A	87
DS-SEA GRASS	6" 152 mm	N/A	87
DS-SPRING	9" 229 mm	20 GPM 76 LPM	87
DS-STOUT MOUSE	8" 211 mm	N/A	87
DS-TWO FISH	9" 229 mm	N/A	87
DS-WET WELLY	12" 305 mm	N/A	87
GRASSLANDS COL	LECTION		
ANETH BLOOM 1	149" 3785 mm	10 GPM 38 LPM	58
ANETH BLOOM 3	156" 3962 mm	20 GPM 76 LPM	58
ANTS 3	0" 0 mm	3 GPM 11 LPM	59
ANTS 5	0" 0 mm	5 GPM 19 LPM	59
BLUE BOTTLE	105" 2667 mm	10 GPM 38 LPM	58
BOTTLE BUD	86" 2184 mm	1 GPM 4 LPM	58
CHARLOTTE	145" 3683 mm	10 GPM 38 LPM	59
CORN POPPY	127" 3226 mm	10 GPM 38 LPM	58
CRITTER 1	23" 584 mm	2 GPM 8 LPM	58
CRITTER 2	36" 914 mm	2 GPM 8 LPM	58
DEW DROP	128" 3251 mm	10 GPM 38 LPM	59
FLUTTER	147" 3734 mm	10 GPM 38 LPM	59
FROG	0" 0 mm	3 GPM 11 LPM	59
GECKO	0" 0 mm	4 GPM 15 LPM	59
GRASS 1	117" 2972 mm	N/A	58
GRASS 2	128" 3251 mm	N/A	58
GRASS 3	145" 3683 mm	N/A	58
LADYBUG SOAKER	186" 4724 mm	30 GPM 113 LPM	59
MORNING GRASS 1	117" 2972 mm	3 GPM 11 LPM	58

PRODUCT	HEIGHT	FLOW	PAGE
MORNING GRASS 2	128" 3251 mm	3 GPM 11 LPM	58
MORNING GRASS 3	145" 3683 mm	3 GPM 11 LPM	58
POPPY BUD	61" 1549 mm	1 GPM 5 LPM	58
SNAKE	0" 0 mm	5 GPM 19 LPM	59
SPARX	139" 3531 mm	15 GPM 57 LPM	59
SPROUT	43" 1092 mm	N/A	59
GROUND SPRAYS			
BUTTERCUP	0" 0 mm	9 GPM 34 LPM	78
CHARLOTTE'S WEB	0" 0 mm	7 GPM 26 LPM	78
CONFETTI SPRAY	0" 0 mm	6 GPM 23 LPM	75
DOUGHNUT	0" 0 mm	48 GPM 182 LPM	78
FOUNTAIN MOUNTAIN	0" 0 mm	13 GPM 49 LPM	75
GEYSER	0" 0 mm	6 GPM 23 LPM	75
GROUP VOLCANO	0" 0 mm	15 GPM 57 LPM	74
GUSHER	0" 0 mm	20 GPM 76 LPM	75
LILY PAD (SPRAY COVER)	0" 0 mm	N/A	79
MISTY MOUNTAIN	0" 0 mm	1 GPM 4 LPM	75
MONSTER 5	0" 0 mm	32 GPM 121 LPM	75
MOP TOP	0" 0 mm	12 GPM 45 LPM	78
POP IT	0" 0 mm	1 GPM 4 LPM	79
PUDDLES 1	0" 0 mm	5 GPM 19 LPM	77
PUDDLES 2	0" 0 mm	5 GPM 19 LPM	77
PUDDLES 3	0" 0 mm	5 GPM 19 LPM	77
SOLO SPURT	0" 0 mm	2 GPM 8 LPM	75
SOUND SPRAY	0" 0 mm	12 GPM 45 LPM	79
	0"	4 GPM	79

PRODUCT	HEIGHT	FLOW	PAGE	PRODUCT	HEIGHT	FLOW	PAGE	PRODUCT	HEIGHT	FLOW	PAGE
SPRAY TUNNEL 4	0" 0 mm	24 GPM 91 LPM	74	SNEAKY SPIN SOAKER 2	129" 3277 mm	14 GPM 53 LPM	32	WAVY WAND	146" 3708 mm	6 GPM 23 LPM	22
SPRAY TUNNEL 8	0" 0 mm	48 GPM 182 LPM	74	SOUND SPRAY	0" 0 mm	12 GPM 45 LPM	33	NATURE COLLEC	TION • WILDW	OOD	
STARLET	0" 0 mm	7 GPM 26 LPM	78	TAPPIN' TUNES	0" 0 mm	8 GPM 30 LPM	33	CATERSPILLER	106" 2694 mm	5 GPM 19 LPM	36
STEADY STREAM	0" 0 mm	2 GPM 8 LPM	79	U.S.O.	24" 610 mm	10 GPM 38 LPM	33	CAT TAIL	127" 3226 mm	6 GPM 23 LPM	36
STRAIGHT UP	0" 0 mm	6 GPM 23 LPM	75	WAVY WAND	146" 3708 mm	6 GPM 23 LPM	32	DAISY MAE	118" 2997 mm	3 GPM 12 LPM	37
TAPPIN' TUNES	0" 0 mm	8 GPM 30 LPM	79	KALEIDOSCOPE C	OLLECTION			DAISY MAE WINDY	128" 3251 mm	3 GPM 12 LPM	37
TEAM EFFECT	0" 0 mm	15 GPM 57 LPM	74	ARCHIE	89" 2261 mm	5 GPM 19 LPM	23	FUN-BRELLA	37" 940 mm	16 GPM 61 LPM	37
TEAM EFFECT (MINI)	0" 0 mm	15 GPM 57 LPM	74	CANDY CANE	108" 2743 mm	5 GPM 19 LPM	22	FUN-GUY	25" 635 mm	5 GPM 19 LPM	37
TIDAL WAVE	0" 0 mm	20 GPM 76 LPM	79	CURVY CANE	131" 3327 mm	6 GPM 23 LPM	22	LEAFLET	108" 2743 mm	25 GPM 95 LPM	36
TILTY POP-IT	0" 0 mm	1 GPM 4 LPM	79	FROGGIE-O	88" 2235 mm	6 GPM 23 LPM	23	PAPILLON	94" 2388 mm	8 GPM 29 LPM	36
TOWER SPRAY	0" 0 mm	8 GPM 30 LPM	78	FUN-GUY	25" 635 mm	5 GPM 19 LPM	23	POWER POST	42" 1067 mm	N/A	36
TULIP	0" 0 mm	6 GPM 23 LPM	75	HULA POST	113" 2870 mm	10 GPM 38 LPM	22	RAIN CAP	108" 2743 mm	5 GPM 19 LPM	36
TWIN SPURT	0" 0 mm	4 GPM 14 LPM	79	MAGNIF-EYE	35" 889 mm	4 GPM 14 LPM	23	RAIN FOREST	140" 3556 mm	6 GPM 23 LPM	36
WAVE	0" 0 mm	6 GPM 23 LPM	79	MIST STICK	51" 1295 mm	6 GPM 23 LPM	23	TRILLI LILY	129" 3277 mm	3 GPM 12 LPM	37
JAMSESSIONS CO	LLECTION			MISTY TWISTY	47" 1189 mm	3 GPM 11 LPM	23	TRILLI LILY WINDY	118" 2997 mm	3 GPM 12 LPM	37
AQUA ARCH	64" 1626 mm	6 GPM 23 LPM	32	O-RIGINAL	120" 3048"	6 GPM 23 LPM	23	WATERLEAF	109" 2769 mm	12 GPM 45 LPM	36
COOLTRANE	130" 3302 mm	4 GPM 15 LPM	32	POLKA DOT SPRAY	0" 0 mm	4 GPM 15 LPM	22	WIGGLY	34" 864 mm	3 GPM 12 LPM	37
COSMIC CANNON	37" 940 mm	6 GPM 23 LPM	33	POWER POST	42" 1067 mm	N/A	22	WIGGLY JR.	30" 762 mm	3 GPM 12 LPM	37
DIZZY	129" 3277 mm	4 GPM 15 LPM	32	RAINBOW DOME	64" 1626 mm	12 GPM 45 LPM	23	WIGGLY SR.	37" 940 mm	3 GPM 12 LPM	37
FUN-BRELLA	37" 940 mm	16 GPM 61 LPM	33	SNEAKY SOAKER 3	134" 3404 mm	25 GPM 95 LPM	22	NATURE COLLEC	TION • RANCH	& JUNGLE	
MAESTRO	41" 1141 mm	N/A	33	SNEAKY SPIN SOAKER 2	129" 3277 mm	14 GPM 53 LPM	22	CHARGER	105" 2667 mm	9 GPM 34 LPM	38
MAGNIF-EYE	35" 889 mm	4 GPM 15 LPM	33	SPIN-A-ROO	109" 2769 mm	4 GPM 15 LPM	22	GEROME	132" 3353 mm	9 GPM 34 LPM	39
MISTY TWISTY	47" 1189 mm	3 GPM 12 LPM	33	SPIN SPLASHER	129" 3277 mm	2 GPM 8 LPM	22	POLY PALM	118" 2997 mm	3 GPM 11 LPM	39
POPS	133" 3378 mm	4 GPM 15 LPM	32	SPINNY SQUIRT	22" 559 mm	3 GPM 12 LPM	23	POLY PALM 5	123" 3139 mm	3 GPM 11 LPM	39
RAINBOW	64" 1626 mm	24 GPM 91 LPM	32	SPLASH BLASTER	35" 889 mm	4 GPM 15 LPM	22	POLY PALM WINDY	129" 3285 mm	3 GPM 11 LPM	39
SNEAKY SOAKER 3	134" 3404 mm	25 GPM 95 LPM	32	SPIRAL TUNNEL	79" 2007 mm	24 GPM 91 LPM	23	WATER TOWER	133" 3378 mm	13 GPM 49 LPM	38

PRODUCT	HEIGHT	FLOW	PAGE	PRODUCT	HEIGHT	FLOW	PAGE	PRODUCT	HEIGHT	FLOW	PAGE
NAUTICAL COLLE	CTION • HIGH	SEAS		SOLIS 24	24" 610 mm	6 GPM 23 LPM	48	WATER WEAVER 2	32" 825 mm	10 GPM 38 LPM	69
ANCHORS AWAY	133" 3378 mm	6 GPM 23 LPM	45	SOLIS 36	36" 914 mm	6 GPM 23 LPM	48	WATER WEAVER 3	58" 1474 mm	5 GPM 19 LPM	69
BLUE WHALE BODY	79" 3378 mm	15 GPM 53 LPM	44	SURF BOARD	90" 2286 mm	4 GPM 14 LPM	48	REVOLUTIONS CO	LLECTION		
CALYPSO	37" 940 mm	18 GPM 68 LPM	44	SURF CANNON	43" 1092 mm	1 GPM 4 LPM	48	BLOOMIN' SOAKER 1	106" 3692 mm	15 GPM 57 LPM	27
CARRONADE	38" 965 mm	6 GPM 23 LPM	45	PLAY CLUSTERS -	VOYAGES			BLOOMIN' SOAKER 2	124" 3150 mm	30 GPM 114 LPM	27
CROW'S NEST	162" 4115 mm	8 GPM 30 LPM	44	PLEASE CONTACT	FOR SPECS		50	FUN-BRELLA	37" 940 mm	16 GPM 61 LPM	26
CYCLONE	38" 965 mm	16 GPM 61 LPM	45	PLAY PALS				HELICES	133" 3378 mm	2 GPM 8 LPM	27
FISHIN' POLE	141" 3581 mm	5 GPM 19 LPM	45	CYCLONE	38" 965 mm	16 GPM 61 LPM	69	MEGA SOAKER	213" 5410 mm	50 GPM 190 LPM	26
FUN-BRELLA	37" 940 mm	16 GPM 61 LPM	45	FUN-BRELLA	37" 940 mm	16 GPM 61 LPM	69	POWER POST	42" 1067 mm	N/A	27
MAGNIF-EYE	35" 889 mm	4 GPM 14 LPM	45	FUN-GUY	25" 635 mm	5 GPM 19 LPM	69	SOLIS 24	24" 610 mm	6 GPM 23 LPM	26
OCTOPUS	30" 762 mm	15 GPM 57 LPM	44	HELICES	133" 3378 mm	2 GPM 8 LPM	68	SOLIS 36	36" 914 mm	6 GPM 23 LPM	26
PERRY SCOPE	104" 2642 mm	6 GPM 23 LPM	45	MEGA SOAKER	208" 5273 mm	50 GPM 190 LPM	68	SPIN SPRAY 1	80" 2032 mm	3 GPM 11 LPM	27
OGOPOGO	101" 2565 mm	10 GPM 38 LPM	44	MISTY TWISTY	47" 1189 mm	3 GPM 11 LPM	69	SPIN SPRAY 2	101" 2565 mm	3 GPM 11 LPM	27
OGO (HEAD ONLY)	101" 2565 mm	10 GPM 38 LPM	44	O-RIGINAL	120" 3048"	6 GPM 23 LPM	69	SPINNY SQUIRT	22" 559 mm	3 GPM 11 LPM	26
POLY PALM	118" 2997 mm	3 GPM 11 LPM	45	POWER POST	42" 1067 mm	N/A	68	SPLASH BLASTER	35" 889 mm	4 GPM 15 LPM	26
POLY PALM 5	123" 3139 mm	3 GPM 11 LPM	45	SNEAKY SOAKER 2	134" 3404 mm	17 GPM 64 LPM	68	SPIRAL TUNNEL	79" 2007 mm	24 GPM 91 LPM	27
POLY PALM COCO	123" 3136 mm	3 GPM 11 LPM	45	SNEAKY SOAKER 3	134" 3404 mm	25 GPM 95 LPM	68	TEAM BLASTER	37" 940 mm	8 GPM 30 LPM	26
POLY PALM WINDY	129" 3285 mm	3 GPM 11 LPM	45	SNEAKY SPIN SOAKER 2	129" 3277 mm	14 GPM 53 LPM	68	TWIST N' SPILL 1	139" 3531 mm	8 GPM 30 LPM	27
POWER POST	42" 1067 mm	N/A	44	SNEAKY SPIN SOAKER 3	129" 3277 mm	25 GPM 95 LPM	68	TWIST N' SPILL 2	139" 3531 mm	16 GPM 61 LPM	27
SAIL AWAY 1	162" 4115 mm	4 GPM 15 LPM	45	SPINNY SQUIRT	22" 559 mm	3 GPM 11 LPM	69	WATER-O	79" 2007 mm	6 GPM 23 LPM	27
SAIL AWAY 2	162" 4115 mm	5 GPM 19 LPM	45	SPIRAL TUNNEL	79" 2007 mm	24 GPM 91 LPM	69	U.S.O.	24" 610 mm	10 GPM 38 LPM	26
SAIL AWAY SPIN 1	162" 4115 mm	4 GPM 15 LPM	45	SPLASH BLASTER	35" 889 LPM	4 GPM 15 LPM	68	SHORELINE COLL	ECTION		
SAIL AWAY SPIN 2	162" 4115 mm	6 GPM 23 LPM	45	TEAM BLASTER	37" 940 mm	8 GPM 30 LPM	68	BEACH BALL SOAKER	163" 4150 mm	30 GPM 113 LPM	54
WHALE TAIL	101" 2565 mm	12 GPM 45 LPM	44	U.S.O	24" 610 mm	10 GPM 38 LPM	69	BUOY SPRAY	0" 0 mm	12 GPM 45 LPM	55
NAUTICAL COLLEC	CTION • SURF	SPRAY		WATER-O	79" 2007 mm	6 GPM 23 LPM	69	CERITH SPRAY	0" 0 mm	12 GPM 45 LPM	55
RAIN CAP	108" 2743 mm	5 GPM 19 LPM	48	WATER WEAVER 1	13" 322 mm	2 GPM 8 LPM	69	CLAMSHELL SPRAY	0" 0 mm	12 GPM 45 LPM	55

PRODUCT	HEIGHT	FLOW	PAGE
KITE	144" 3657 mm	4 GPM 15 LPM	54
MARRAM GRASS	119" 3029 mm	6 GPM 23 LPM	55
MOONSNAIL SPRAY	0" 0 mm	12 GPM 45 LPM	55
SEAGULL	122" 3106 mm	5 GPM 19 LPM	55
STARFISH SPRAY	0" 0 mm	12 GPM 45 LPM	55
TURTLE SPRAY	0" 0 mm	12 GPM 45 LPM	55

PRODUCT	HEIGHT	FLOW	PAGE
TURTLE TOT SPRAY	0" 0 mm	12 GPM 45 LPM	55
WATER FLOWER	105" 2663 mm	10 GPM 38 LPM	54
WHIRLER	31" 782 mm	N/A	54
WINDSOCK	126" 3204 mm	4 GPM 15 LPM	54
STONES			
SAND STONE 1	24" 610 mm	N/A	70

PRODUCT	HEIGHT	FLOW	PAGE
SAND STONE 2	11" 279 mm	N/A	70
SAND STONE 3	12" 305 mm	N/A	70
SURF STONE 1	10" 254 mm	5 GPM 19 LPM	70
SURF STONE 2	11" 279 mm	5 GPM 19 LPM	70
SURF STONE 3	10" 254 mm	5 GPM 19 LPM	70
WATERWAYS			
PLEASE CONTACT	FOR SPECS		85



Due to our commitment to continuous improvement and innovation, Waterplay Solutions Corp.® reserves the right to change product specifications without notice. Where dimensions or performance criteria are critical, please contact us for the latest product information. Photos displayed may not be representative of current design. The products, designs and photographs contained in this catalogue are protected by international copyright and other laws 2018. Waterplay is a registered trademark of Kinderplay Designs Incorporated and is used under license. Copyright © 2019 Waterplay® Solutions Corp. All Rights Reserved.



With over 30 years of industry experience, Waterplay has helped shaped thousands of aquatic play spaces around the world. Quality, tireless dedication to innovation and unmatched customer service are what set us apart from our competitors. Contact us today to experience #theWaterplayDifference.

1.800.590.5552 (USA & CAN) | +1 (250) 712.3393 (INTL)

Visit www.waterplay.com today and be a part of our social network:









www.waterplay.com

AFRICA | ASIA | AUSTRALIA | EUROPE | NORTH AMERICA | SOUTH AMERICA





ADVANCED PLANNING TOOLS

Discover *WATERPLAY INTERACTIVE*. Exclusive to Waterplay, this cutting-edge project building application is complete with rendering capabilities and product documentation, giving you the ability to create anytime.

Visit www.waterplay.com to get started on your next project today.



