

ACTIVITY TOWERS






endless ways to play.

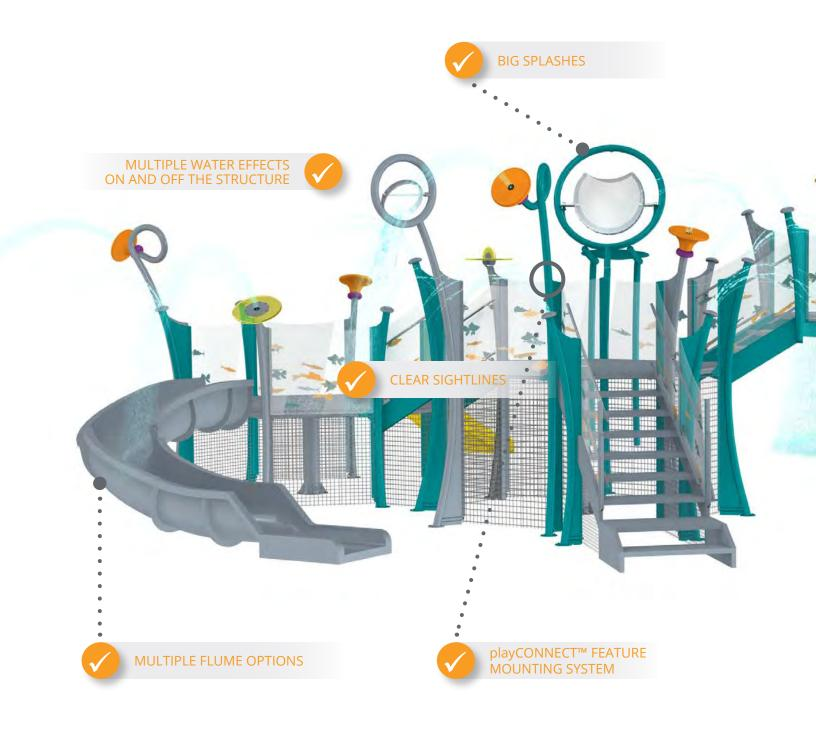
ACTIVITY TOWERS


endless ways to play.

Activity Towers by Waterplay are designed to create a modular play experience unlike any other. Define your footprint and customize your play space with activity pods, stairs and connections, flumes and play features to suit the unique needs of your next aquatic play project.









endless configurations

Connect multiple pods, choose from slides, cannons, spray features, dumping buckets and more to build your unique structure. It's that easy.

modular construction

The playCONNECT™ feature mounting and playPHASE™ anchoring systems makes the Activity Tower easy to install, phase, expand, maintain and retrofit.

hydraulic options

The Activity Tower, with an integrated manifold, allows you to design to the hydraulic requirements of your project, high, low or somewhere in the middle.

compatible design

Compatible with zero-depth, wading pools and sloped entry. The Activity Tower can be installed on various materials, including stainless steel.

built to last

Stainless steel construction, strong decks and durable coatings make this structure a lasting flagship play element in your next aquatic project.

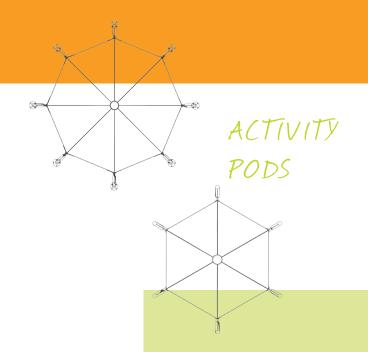
ADA ACCESSIBLE & ASTM COMPLIANT



START DESIGNING.

A MODULAR SOLUTION TO FIT ANY PLAY SPACE.

Connect multiple pods together, place stairs to direct the flow of play, position a bridge over a lazy river, add flumes and complete your design with features that will spray, splash and soak those playing on and off the tower.



Connect multiple pods together to fit any space or design requirement.

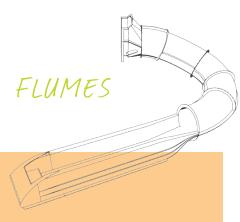
Hexagon and octagon shaped activity pods in multiple heights connect to provide a versatile layout and flexible footprint.





Control the flow of play with adaptable entry and connection points.

The placement of stairs, bridges, and connections is one of the most important pieces of the functionality of your space design.



Multiple flume options allow you to maximize fun while considering your overall footprint.

Choosing the right flume for your design has never been easier: straight, curved, double, left or right, enclosed or compact. PLAY FEATURES



Carefully select your features to create a truly unique play experience.

Designed with Waterplay's playCONNECT™ feature mounting system so you can place the fun where it makes the most sense—it's customization made simple.

DEFINE YOUR FOOTPRINT.





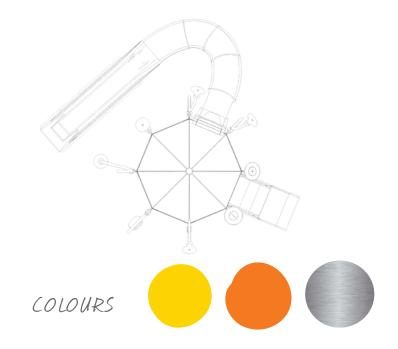
CONCEPT community space

DESIGN PARAMETERS

- zero-depth
- outdoor no lifeguard
- · I x flume w/ run-out

SPECIAL NOTE:

Cirque theme I interactivity





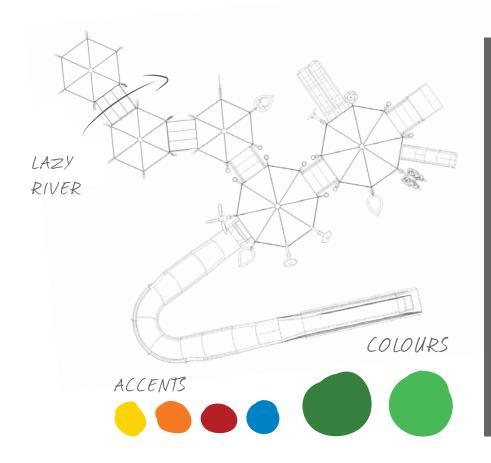








CUSTOMIZE YOUR PLAY EXPERIENCE.



CONCEPT aquatic facility

DESIGN PARAMETERS

- · zero-depth & depth
- outdoor lifeguard on duty
- · 3 x flumes
- bridge over lazy river
 SPECIAL NOTE: play space
 needed beneath structure to
 maximize on playable area





CREATE SOMETHING AWESOME.



















Carefully selected Creative Collections work together to deliver unique play narratives for any design story. Create using our existing palettes or build a custom collection that defines your unique project.





WATERPLAY INTERACTIVE



Waterplay's online project designer complete with rendering capabilities and product documentation gives you the ability to design anytime.

Visit www.waterplay.com to get started on your next project today.

www.waterplay.com



We are committed to making the world a better place by offering innovative aquatic play solutions to the global community. Contact us today to experience #theWaterplayDifference and ensure that your next project will push play outside the bounds of everyday fun and into a world of discovery.

1.800.590.5552 (USA & CAN) | +1 (250) 712.3393 (INTL)

Visit www.waterplay.com today and be a part of our social network:











